#### **APPENDIX D**

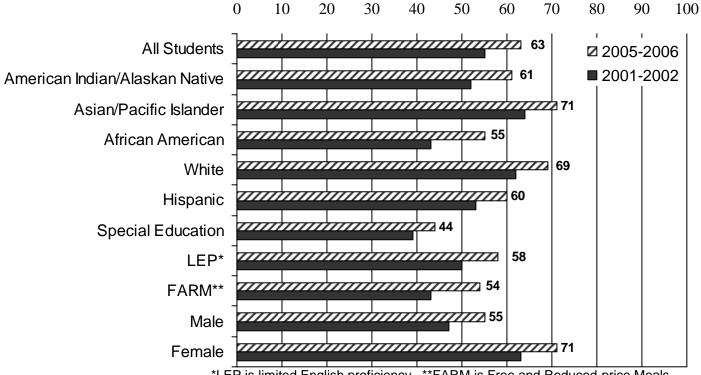
#### Percentage of Kindergarten Students Assessed as "Fully Ready" Maryland by Domain and Subgroup

2001-02 and 2004-05

#### APPENDIX D: Percentage of Kindergarten Students Assessed as "Fully Ready" by Domain and Subgroup 2001-02 and 2005-06

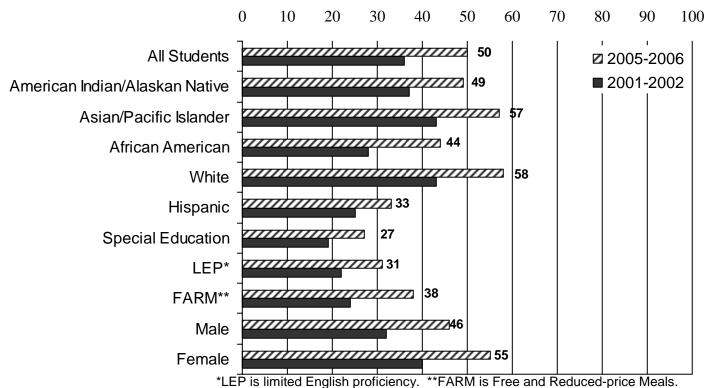
Domain 1: Social and Personal

Percentage of students fully ready



\*LEP is limited English proficiency. \*\*FARM is Free and Reduced-price Meals.

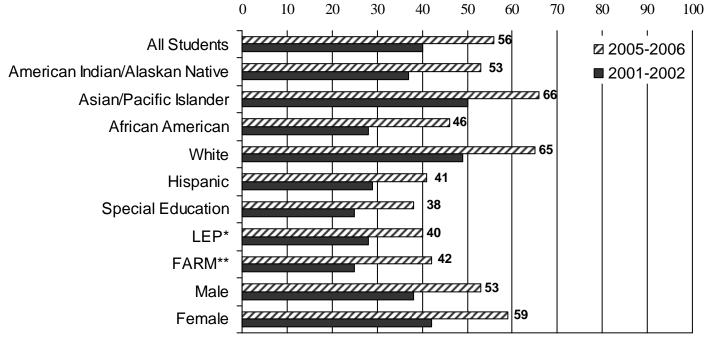
Domain 2: Language and Literacy



# APPENDIX D: Percentage of Kindergarten Students Assessed as "Fully Ready" by Domain and Subgroup 2001-02 and 2005-06

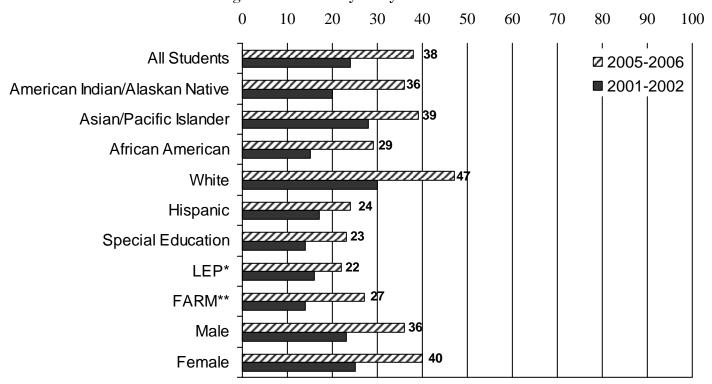
Domain 3: Mathematical Thinking

Percentage of students fully ready



<sup>\*</sup>LEP is limited English proficiency. \*\*FARM is Free and Reduced-price Meals.

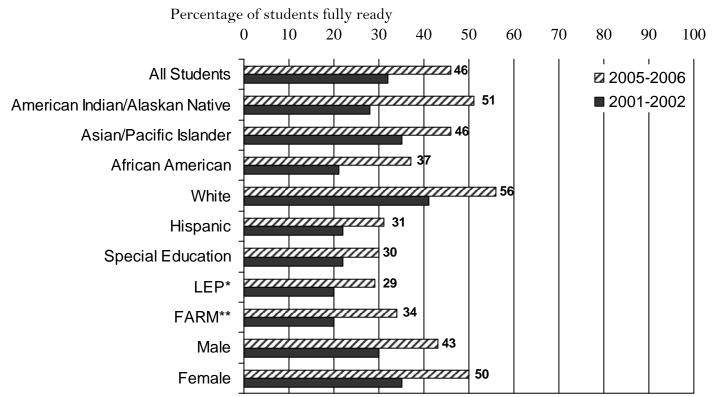
Domain 4: Scientific Thinking



<sup>\*</sup>LEP is limited English proficiency. \*\*FARM is Free and Reduced-price Meals.

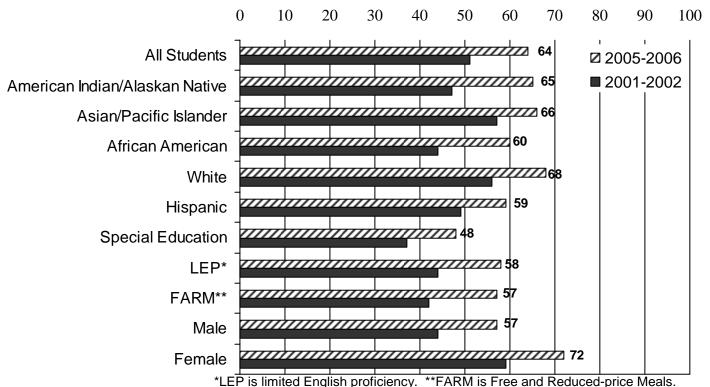
# APPENDIX D: Percentage of Kindergarten Students Assessed as "Fully Ready" by Domain and Subgroup 2001-02 and 2005-06

Domain 5: Social Studies



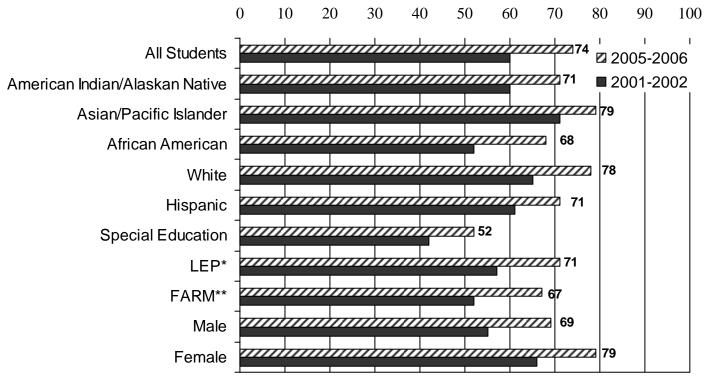
\*LEP is limited English proficiency. \*\*FARM is Free and Reduced-price Meals.

Domain 6: The Arts



### APPENDIX D: Percentage of Kindergarten Students Assessed as "Fully Ready" by Domain and Subgroup 2001-02 and 2005-06

Domain 6: Physical Development



<sup>\*</sup>LEP is limited English proficiency. \*\*FARM is Free and Reduced-price Meals.